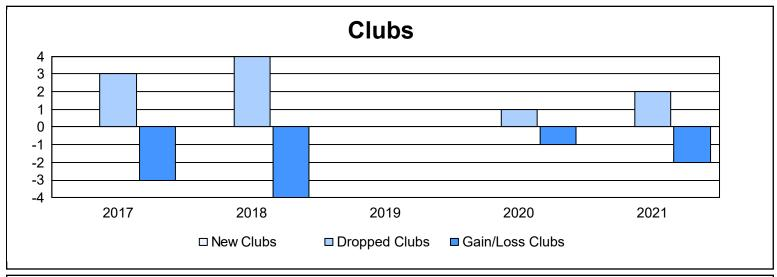
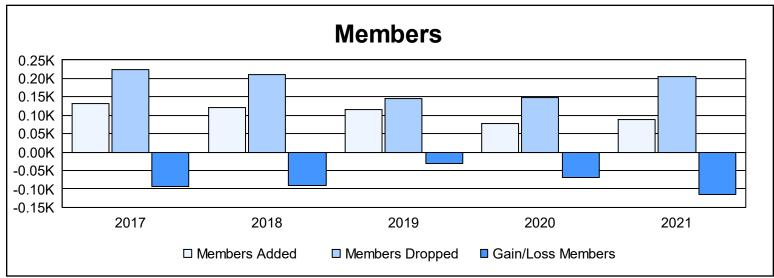
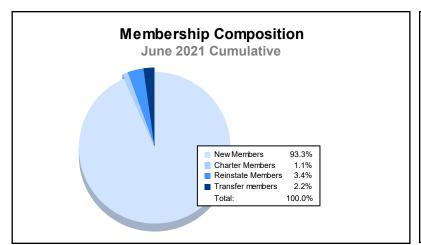
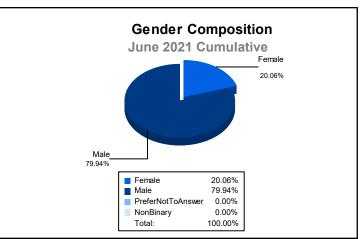
District 1 M As of June 2021 Cumulative

Year	New Clubs	Dropped Clubs	Gain/ Loss Clubs	New Members	Charter Members	Reinstate Members	Transfer Members	Total Member Added	Total Members Dropped	Gain/ Loss Members
2016-2017	0	3	-3	110	1	19	1	131	225	-94
2017-2018	0	4	-4	96	4	12	8	120	211	-91
2018-2019	0	0	0	113	0	1	1	115	146	-31
2019-2020	0	1	-1	69	1	2	5	77	147	-70
2020-2021	0	2	-2	83	1	3	2	89	204	-115
Average	0	2	-2	94	1	7	3	106	187	-80









MBR0065 Page 2 of 2 8/17/2021 9:42:43AM